

BENEFITS & FEATURES

CAT® GENERATOR SET PACKAGE

Cat generator set packages have been fully prototype tested and certified torsional vibration analysis reports are available. The packages are designed to meet the NFPA 110 requirement for loading, conform to the ISO 8528-5 steady state and fill transient response requirements.

CAT DIESEL ENGINES

The four-cycle Cat diesel engine combines consistent performance with excellent fuel economy and transient response that meets or exceeds ISO 8528-5. The engines feature a reliable, rugged, and durable design that has been field proven in thousands of applications worldwide in emergency standby installations.

COOLING SYSTEM

The cooling system has been designed and tested to ensure proper generator set cooling, and includes the radiator, fan, belts, and all guarding installed as standard. Contact your Cat dealer for specific ambient and altitude capabilities.

GENERATORS

The generators used on Cat packages have been designed and tested to work with the Cat engine. The generators are built with robust Class H insulation and provide industry-leading motor starting capability and altitude capabilities.

EMCP CONTROL PANELS

The EMCP controller features the reliability and durability you have to come to expect from your Cat equipment. The EMCP 4 is a scalable control platform designed to ensure reliable generator set operation, providing extensive information about power output and engine operation. EMCP 4 systems can be further customized to meet your needs through programming and expansion modules.

550 ekW- 750 ekW

60 Hz									
Standby	Prime								
550 ekW	500 ekW								
600 ekW	545 ekW								
650 ekW	600 ekW								
700 ekW	635 ekW								
750 ekW	680 ekW								

SPECIFICATIONS

ENGINE SPECIFICATIONS

Engine Model	Cat® C18 ACERT In-line 6, 4-cycle diesel
Bore x Stroke	145mm x 183mm (5.7in x 7.2in)
Displacement	18.1 L (1106.3 in ³)
Compression Ratio	14.5:1 (550-600 ekW); 14:1 (650-750 ekW)
Aspiration	Turbocharged Air-to-Air Aftercooled
Fuel Injection System	Electronic Unit Injection
Governor	Electronic ADEM™ A4
Emission Certifications	EPA TIER II

GENERATOR SET SPECIFICATIONS

Alternator Design	Brushless Single Bearing, 4 Pole
Stator	2/3 Pitch
No. of Leads	6/12
Available Voltage Options	600/480/240/220/208V
Frequency	60Hz
Alternator Voltage	24V
Alternator Insulation & IP	Class H; IP23
Standard Temperature Rise	125/130 Deg C
Available Excitation Options	Self-Excited, AREP
Voltage Regulation, Steady State +/-	≤1%

Cat[®] C18 diesel generator sets

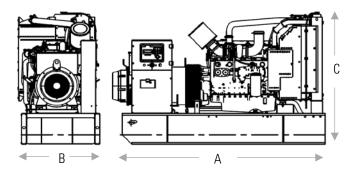


STANDARD EQUIPMENT

OPTIONAL EQUIPMENT

Air inlet system	Aftercooler core. Turbocharger	Air inlet system	Dual Element air cleaner Heavy Duty Canister air filters		
Control panels	EMCP4.2B control panel. Standard breaker 3 Pole Right mounted power centre Radiator and cooling fan with belt guards Thermostats and housing. Coolant level sensor	Control panels	EMCP 4.4 Local Annunciator Annunciators Box Remote E-Stop button Discrete I/O Module Volt Free Contact Earth (Ground) Fault Relay		
Cooling system	Coolant level sight gauge Jacket water pump, gear driven. Coolant drain valve; terminated on edge of base. Cooling system filled with Caterpillar Extended Life Coolant	Circuit Breakers	Single LSI motorised Circuit Breaker External Paralleling Auxiliary Contacts Neutral Bar (208V)		
Exhaust system	Exhaust manifold; dry. Primary fuel filter w/integral water	Enclosures	Sound Attenuated (SA). Weather Protective Aluminium Enclosure		
Fuel system	separator & secondary filter. Fuel cooler. Fuel priming pump. Flexible fuel lines.	Cooling system	Coolant Heater Jacket water heater with pump Stone guards.		
Generators and	Engine fuel transfer pump Brushless, self-excited 2/3 pitch, random wound.	Base / Fuel Tank	Audio & Visual Fuel Alarm Sub Base Dual Wall Fuel Tank: 660, 1000, 1900, 2200 gal		
generator attachments	IP23 Protection. Insulation Class H and temperature rise Power centre, IP22 bottom cable entry	Fuel System	Integral 8hr Tank Base Sub Tank Bases: 24Hr & 48Hr		
Mounting System	Segregated low voltage wiring pane Narrow skid base Generator mounting & Duct Plate Anti-vibration mounts (Non-captive)	Generators and generator attachments	PMG, AREP Oversize Coastal Protection (CIP) Space Heater Control		
Protection	Overspeed High coolant temperature shutdown	Starting/charging system	Standard Battery Set Oversize Battery Set.		
System	Low oil pressure shutdown Low Coolant level shutdown	Certifications	UL2200 Listed CSA 22.2 Cartification of Compliance IRC Seismin		
Starting/charging system	24-Volt Electric Starting Motor 24V, 45 amp charging alternator Battery rack & cables		Certification of Compliance – IBC Seismic Dual IBC & OSHPD		
Certifications	EPA Stationary Emergency Use	General	Tool Set.		

WEIGHTS & DIMENSIONS



Standby Ratings	Dim "A" mm (in)	Dim "B" mm (in)	Dim "C" mm (in)	Generator Set Weight kg (Ib)	
550 ekW	3477 (137)	1628 (65)	2102 (83)	4431 (9769)	
600 ekW	3477 (137)	1020 (03)	2102 (03)	4431 (3703)	
650 ekW					
700 ekW	3512 (138)	1690 (67)	2222 (88)	4863 (10721)	
750 ekW					

Note: Weights & Dimensions are for open set on skid base.

Cat[®] C18 INTEGRAL & SUB BASE FUEL TANKS





INTEGRAL & SUB BASE FUEL TANKS

Image shown might not reflect actual configuration

FEATURES

- UL Listed for United States (UL 142) and Canada (CAN/ULC S601)
- Facilitates compliance with NFPA 30 code, NFPA 37 and 110 standards and CSA C282 code
- Dual wall
- Lockable fuel fill cap, 4" (101.6 mm) NPT
- Low fuel level warning standard, customer configurable warning or shutdown
- Primary tank leak detection switch in containment basin
- Tank design provides capacity for thermal expansion of fuel
- Fuel supply dip tube is positioned so as not to pick up fuel sediment
- Fuel return and supply dip tube is separated by an internal baffle to prevent immediate re-supply of heated return fuel
- Pressure washed with an iron phosphate solution
- Interior tank surfaces coated with a solvent-based thinfilm rust preventative
- Heavy gauge steel gussets with internal lifting rings
- Primary and secondary tanks are leak tested at 20.7 kPa (3 psi) minimum
- Compatible with open packages and enclosures
- Gloss black polyester alkyd enamel exterior paint
- Welded steel containment basin (minimum of 110% of primary tank capacity)
- Direct reading fuel gauge with variable electrical output
- Emergency vents on primary and secondary tanks are sized in accordance with NFPA 30.

SUB BASE

• The sub-base fuel tank mounts below the generator set wide base.

INTEGRAL

- Integral diesel fuel tank is incorporated into the generator set base frame
- Robust base design includes linear vibration isolators between tank base and engine generator.

OPTIONS

- Audio/visual fuel level alarm panel
- 5gal (18.9 L) spill containment
- 5gal (18.9 L) spill containment with fuel fill drop tube with in 6" (152 mm) from bottom of tank
- 5gal (18.9 L) spill containment with overfill prevention valve and fuel fill drop tube with in 6" (152 mm) from bottom of tank
- ULC Listed 7.5gal (28.4 L) spill containment with vent extensions, vent whistle, and drop tube facilitating compliance with CSA B139-09
- ULC Listed 7.5gal (28.4 L) spill containment with overfill prevention valve, vent extensions, vent whistle and drop tube facilitating compliance with CSA B139-09

Cat[®] C18 INTEGRAL & SUB BASE FUEL TANKS



Integral & Sub-Base Fuel Tank Base Useable Capacities with Fuel Tank Dimensions & Weights

Integral – Width (W) 2014 mm (79.3 in) Integral* – Width (W) 2315 mm (91.2 in) Sub-base – Width (W) 2056 mm (81.0 in)

A. Open Set & Weather Protective Enclosure

C18 Tank Feature		Total Capacity		Useable Capacity		Tank Only						Overall Package Height with Tank			
Design	Code				pask)		/eight	Heig	ht 'H'	Leng	jth 'L'	O p	en	Encl	osure
		Litre	Gallon	Litre	Gallon	kg	lb	mm	in	mm	in	mm	in	mm	in
Integral	FTDW004	1446	382	1422	376	1015	2237	635	25.0	3814	150.1	2426	95.5	2560	100.8
Sub-Base	FTDW005	3941	1041	3876	1024	1659	3657	635	25.0	5550	218.5	2763	108.8	2955	116.3
Sub-Base	FTDW007	8339	2203	8244	2178	2150	4134	889	35.0	7074	278.5	2291	117.8	3159	124.4
Sub-Base	FTDW008	2476	654	2435	643	1468	3236	635	25.0	3810	150.0	2739	107.9	2905	114.4

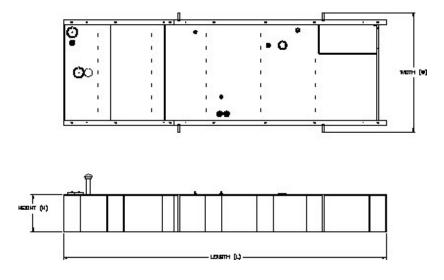
B. Sound Attenuated Enclosure

C18 Tank Design	Feature		otal bacity	Usea Capa				Tank	Only			Heigh	Package at with ank
-	Code					Dry Weight		Heigh	ıt 'H'	Ler	ıgth 'L'	Enclosure	
		Litre	Gallon	Litre	Gallon	kg	lb	mm	in	mm	in	mm	in
Integral	FTDW003	1446	382	1422	376	1015	2237	635	25.0	3814	150.1	2560	100.8
Integral*	FTDW031	5175	1367	4997	1320	2046	4510	762	30.0	6737	265.3	2675	105.3
Sub-Base	FTDW005	3941	1041	3876	1024	1659	3657	635	25.0	5550	218.5	2905	114.3
Sub-Base	FTDW007	8339	2203	8244	2178	2150	4134	889	35.0	7074	278.5	3209	126.3
Sub-Base	FTDW011	2476	654	2435	643	1468	3236	635	25.0	3810	150.0	2905	114.3

C. Estimated Run Time (Hours) at 100% Load

C18 Tank Design	Feature Code	Standl	by Ratings (ek	W)	Prime Ratings (ekW)			
-		600	5	50	545	5	DO	
Integral Tank	FTDW003/004	8		9	9	1	0	
Sub-Base	FTDW005	24		25	25	2	.7	
Sub-Base	FTDW007	51		54	54	Ę	9	
Sub-Base	FTDW008/011	15		16	16	1	7	
		Standl	Standby Ratings (ekW)			ne Ratings (ekW	/)	
		750	700	650	680	635	600	
Integral Tank*	FTDW031	24	25	27	26	27	29	





The heights listed above do not include lumber used during manufacturing and shipping

Tanks with full electrical stub-up area include removable end channel. Tanks with RH stub-up include stubup area directly below the circuit breaker or power terminal strips. Dimensions include weather-protective enclosure exhaust system.

Dual wall sub-base tanks are UL Listed and constructed in accordance with UL Standard for Safety UL 142, Steel Aboveground Tanks for Flammable and Combustible Liquids and Canada CAN/ULC S601, Standard for Shop Fabricated Steel Aboveground Horizontal Tanks for Flammable and Combustible Liquids.

Fuel tanks and applicable options facilitate compliance with the following United States NFPA Code and Standards:

NFPA 30: Flammable and Combustible Liquids Code

NFPA 37: Standard for the Installation and Use of Stationary Combustion Engines and Gas Turbines

NFPA 110: Standard for Emergency and Standby Power Systems

Fuel tanks and applicable options facilitate compliance with the following Canadian Standard and Code:

CSA C282 - Emergency Electrical Power Supply for Buildings

CSA B139-09 - Installation Code for Oil-Burning Equipment

The following sub-base fuel tanks meet Chicago code for containment and labelling: FTDW005, FTDW008, FTDW011

Cat[®] C18 ENCLOSURES





FEATURES

Robust / Highly Corrosion Resistant Construction

- Factory installed on skid base
- Environmentally friendly, polyester powder baked paint
- 14 gauge steel
- Interior zinc plated fasteners
- Exterior stainless steel fasteners
- Internally mounted exhaust silencing system
- Designed and tested to comply with UL 2200 Listed generator set package
- Compression door latches providing solid door seal

Excellent Access

- Large cable entry area for installation ease.
- Accommodates side mounted single or multiple breakers.
- Three doors on both sides.
- Vertically hinged allow 180° opening rotation and retention with door stays.
- Lube oil and coolant drains piped to the exterior of the enclosure base.
- Radiator fill cover.

Security and Safety

- Lockable access doors which give full access to control panel and breaker.
- Cooling fan and battery charging alternator fully guarded.
- Fuel fill, oil fill and battery can only be reached via lockable access.
- Externally mounted emergency stop button.
- Designed for spreader bar lifting to ensure safety.
- Stub-up area is rodent proof.

Transportability

 These enclosures are of extremely rugged construction to withstand outdoor exposure and rough handling common on many construction sites.

SOUND ATTENUATED & WEATHER PROTECTIVE ENCLOSURES 60 Hz

Options (Sound Attenuated)

- Enclosure constructed with 14 gauge steel
- Enclosure constructed with 12 gauge aluminium (5052 grade)
- Caterpillar yellow or white paint
- Control panel viewing window
- UL Listed integral fuel tank with 670, 400, and 300 gallon capacities.
- UL Listed sub base fuel tank with 660, 1000, 1900, and 2200 gallon capacities.
- Seismic certification per applicable building codes: IBC 2000, IBC 2003, IBC 2006, IBC 2009, IBC 2012, CBC 2007, CBC 2010
- IBC Certification for 150 mph wind loading
- AC/DC lighting package
- 5 kW Canopy space heater to facilitate compliance with NFPA 110
- Motorized louvers and gravity discharge damper
- 125A Load Center
- GFCI outlets.

Options (Weather Protective)

- Caterpillar Yellow or white paint
- UL Listed integral fuel tank with 680, 400, and 300 gallon capacities
- UL Listed sub-base fuel tank with 660, 1000, 1900, and 2200 gallon capacities.
- Seismic certification per applicable building codes: IBC 2000, IBC 2003, IBC 2006, IBC 2009, IBC 2012, CBC 2007, CBC 2010.
- IBC Certification for 150 mph wind loading
- Anchoring details are site specific and are dependent on many factors such as generator set size, weight, and concrete strength. IBC Certification requires that the anchoring system used is reviewed and approved by a professional engineer.
- AC/DC lighting package



Enclosure Package Operating Characteristics

Enclosure Type	Standby ekW	Cooling Ra	Ambient Capability*		Sound Pressure Levels (dBA) at 7m (23 ft)	
		m³/s	cfm	°C	°F	100% Load
	550	8.1	17234	45	113	75
	600	8.1	17234	43	109	75
Level 1 Sound Attenuated Enclosure (Steel)	650	12.7	26909	51	123	75
	700	12.7	26909	48	118	75
	750	12.7	26909	46	114	75
Sound Attenueted Enclosure (Aluminium)	550	8.1	17234	45	113	76
Sound Attenuated Enclosure (Aluminium)	600	8.1	17234	43	109	76
	550	9.1	17234	52	126	86
	600	9.1	17234	50	122	87
Weather Protective Enclosure	650	12.7	26909	46	114	87
	700	12.7	26909	46	114	87
	750	12.7	26909	46	114	87

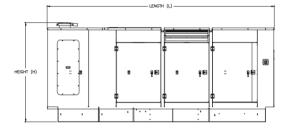
*Cooling system performance at sea level. Consult your Cat® dealer for site specific ambient and altitude capabilities.

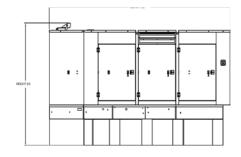
Note: Sound level measurements are subject to instrumentation, installation and manufacturing variability, as well as ambient site conditions.


Component Weights to Calculate Package Weight

Standby ekW		rrow I Base		Wide SkidSound AttenuatedBaseEnclosure (Steel)		Encl	ttenuated osure inium)	Weather Protective Enclosure		
	kg	lb	kg	lb	kg	lb	kg	lb	kg	lb
550 600	301	664	578 (SA) 563 (WP)	1275 (SA) 1241 (WP)	1301	2868	817	1801	1222	2693
650 700 750	286	630	637	1404	1393	3071	-NA-	-NA-	-NA-	-NA-

SA- Sound Attenuated, WP- Weather Protective







Sound Attenuated & Weather Protective Enclosure on Skid Base

Sound Attenuated Enclosure on a UL Listed Integral Fuel Tank Base

LEHE1773-01 (08/18)



WEIGHTS & DIMENSIONS

Enclosure Type	Standby Ratings,	Lenç	yth, L	Widt	h, W	Heig	ht, H	Package	Weights
Liciosure rype	ekW	mm	in	mm	in	mm	in	kg	lb
Open Set on Skid (wide Base)	550/600	3814	150.0	2014	80.0	2102	83.0	4431	9769
open set on skiu (wide base)	650/700/750	5230	206.0	2315	91.1	2222	88.0	5187	11436
Sound Attenuated Enclosure on	550/600	5183	204.0	2014	79.3	2262	89.0	5732	12637
Skid Base	650/700/750	5230	205.9	2315	91.1	2253	88.7	6580	14507
Sound Attenuated Enclosure on a UL Listed Integral Fuel Tank	550/600	5187	204.2	2014	79.3	2561	101.0	6747	14874
Base	650/700/750	6977	274.7	2315	91.1	2675	105.3	7989	17613
Sound Attenuated Enclosure on a UL Listed 660 Gallon Sub- Base Fuel Tank Base	550/ 600	5184	204.1	2056	80.9	2905	114.4	7200	15873
Sound Attenuated Enclosure on a UL Listed 1000 Gallon Sub- Base Fuel Tank Base	550/ 600	5747	226.3	2056	80.9	2905	114.4	7391	16294
Sound Attenuated Enclosure on a UL Listed 1900 & 2200 Gallon Sub-Base Fuel Tank Base	550/ 600	7271	286.2	2056	80.9	3209	126.3	7882	17377
Weather Protective Enclosure	550/600	5183	204.0	2014	79.3	2320	91.3	5930	13073
on Skid Base	650/700/750	6977	274.7	2315	91.1	2675	105.3	6436	14189
Weather Protective Enclosure on a UL Listed Integral Fuel Tank Base	550/ 600	5183	204.0	2014	79.3	2561	101.0	7976	17584
Weather Protective Enclosure on a UL Listed 660 Gallon Sub- Base Fuel Tank Base	550/ 600	5184	204.1	2056	80.9	2905	114.4	7398	16310
Weather Protective Enclosure on a UL Listed 1000 Gallon Sub- Base Fuel Tank Base	550/ 600	5747	226.3	2056	80.9	2905	114.4	7589	16731
Weather Protective Enclosure on a UL Listed 1900 & 2200 Gallon Sub-Base Fuel Tank Base	550/ 600	7271	286.2	2056	80.9	3209	126.3	8080	17813

Cat[®] C18 diesel generator sets



EMCP 4 CONTROL KEY FEATURES

EMCP 4 control features

- Run / Auto / Stop Control
- Speed and Voltage Adjust
- Engine Cycle Crank
- 24-volt DC operation
- Environmental sealed front face
- Text alarm/event descriptions

Digital indication for:

- RPM
- DC volts
- Operating hours
- Oil pressure (psi, kPa or bar)
- Coolant temperature
- Volts (L-L & L-N), frequency (Hz)
- Amps (per phase & average)
- ekW, kVA, kVAR, kW-hr, %kW, PF (4.2 only)

Warning/shutdown with common LED indication of:

- Low oil pressure
- High coolant temperature
- Overspeed
- Emergency Stop
- Failure to start (overcrank)
- Low coolant temperature
- Low coolant level

Programmable protective relaying functions:

- Generator phase sequence
- Over/Under voltage (27/59)
- Over/Under Frequency (81 o/u)
- Reverse Power (kW) (32) (4.2 only)
- Reverse reactive power (kVAr) (32RV)
- Overcurrent (50/51)

Communications:

- 4 digital inputs & 4 relay outputs (4.1)
- 6 digital inputs & 8 relay outputs (4.2)
- 12 digital inputs & 8 relay outputs (4.4)
- Customer data link (Modbus RTU) (4.2 only)
- Accessory module data link (4.2 only)
- Serial annunciator module data link (4.2 only)
- Emergency stop pushbutton

Compatible with the following:

- Digital I/O module
- Local Annunciator
- Remote CAN annunciator
- Remote serial annunciator

FINANCING

Caterpillar offers an array of financial products to help you succeed through financial service excellence. Options include loans, finance lease, operating lease, working capital, and revolving line of credit. Contact your local Cat dealer for availability in your region.

WORLDWIDE PRODUCT SUPPORT

Cat dealers provide extensive post-sale support including maintenance and repair agreements. Cat dealers have over 1,800 dealer branch stores operating in 200 countries. The Caterpillar[®] S·O·SSM program effectively detects internal engine component condition, even the presence of unwanted fluids and combustion by-products.

BUILT FOR IT.^{*}

www.Cat.com/electricpower

©2018 Caterpillar All rights reserved. Materials and specifications are subject to change without notice. The International System of Units (SI) is used in this publication. CAT, CATERPILLAR, their respective logos, ADEM, S•O•S, "BUILT FOR IT", "Caterpillar Yellow", the "Power Edge" trade dress as well as corporate and product identity used herein, are trademarks of Caterpillar and may not be used