# Cat<sup>®</sup> GC ENCLOSURES





### **SOUND ATTENUATED LEVEL 2**

- **ENCLOSURES**
- D250GC D600GC

60 Hz

#### FEATURES

#### **Robust / Highly Corrosion Resistant Construction**

- Factory installed on skid base or tanks base
- Environmentally friendly, polyester powder baked paint
- Enclosure constructed with 18-gauge steel
- Interior zinc plated fasteners
- Internally mounted exhaust silencing system
- Comply with ASCE/SEI 7 for Wind loads up to 100mph
- Designed and tested to comply with UL 2200 Listed generator set package

#### **Excellent Access**

- Large cable entry area for installation ease.
- Accommodates side mounted single or multiple breakers.
- Two doors on both sides.
- Vertically hinged allow 180° opening rotation
- Radiator fill cover.

#### **Security and Safety**

- Lockable access doors which give full access to control panel and breaker.
- Cooling fan and battery charging alternator fully guarded.
- Fuel fill, oil fill and battery can only be reached via lockable access.
- Externally mounted emergency stop button (Optional).
- Designed for spreader bar lifting to ensure safety.
- Stub-up area is rodent proof.

#### **Sound Attenuated Level 2**

- Caterpillar white paint
- UL Listed integral fuel tank with 24 hours running time capacity (Optional).
- DC lighting package (Optional)



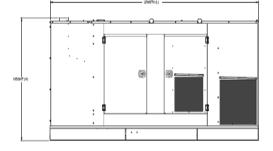
#### **Enclosure Package Operating Characteristics**


Enclosure Type	Standby ekW		Air Flow ate	Ambient Capability*		Sound Pressure Levels (dBA) at 7m (23 ft)	
		m³/s	cfm	°C	°F	100% Load	
Level 2 Sound Attenuated Enclosure (Steel)	250	6.4	13561	57	135	74	
	300	6.4	13561	51	125	74	
	350	7.4	15680	57	134	71	
	400	7.4	15680	53	127	71	
	450	8.4	17692	54	130	73	
	500	8.4	17692	50	122	73	
	550	11.2	23731	56	133	73	
	600	11.2	23731	53	127	73	

\*Cooling system performance at sea level. Consult your Cat® dealer for site specific ambient and altitude capabilities.

Note: Sound level measurements are subject to instrumentation, installation and manufacturing variability, as well as ambient site conditions.

#### DIMENSIONS





Sound Attenuated Enclosure on Skid Base

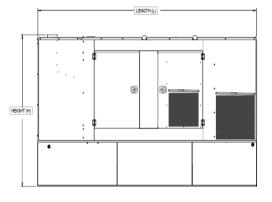
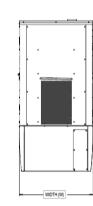


Image shown might not reflect actual configuration



Sound Attenuated Enclosure on a UL Listed Integral Fuel Tank Base

## Cat<sup>®</sup> GC ENCLOSURES



#### **WEIGHTS & DIMENSIONS**

EnclosureType	Standby Ratings,	Length, L		Width,W		Height, H		Package Weights	
	ekŴ	mm	in	mm	in	mm	in	kg	lb
Sound Attenuated Enclosure on Skid Base	250	3958	155.8	1440	56.7	1991	78.4	2857	6298.6
	300	2900						2945	6492.6
	350	4633	182.4	1630	64.2	2227	87.7	3983	8781.0
	400							4017	8856.0
	450	4823	189.8	1630	64.2	2777	109.3	4408	9718.0
	500							4457	9826.0
	550	4980	196.1	1865	73.4	2723	107.2	4754	10480.8
	600							4837	10663.8
Sound Attenuated Enclosure on UL Listed Integral Fuel Tank Base	250	3958	155.8	1440	56.7	2487	97.9	3497	7709.6
	300							3585	7903.6
	350	4633	182.4	1630	64.2	2644	104.1	4765	10505.0
	400							4799	10580.0
	450	4823	189.8	1630	64.2	2777	109.3	5345	11783.7
	500							5394	11891.7
	550	4980	196.1	1865	73.4	2723	107.2	5973	13168.2
	600							6056	13351.2

### LET'S DO THE WORK."

#### LEHE2014-02 (09-19)

www.Cat.com/electricpower ©2019 Caterpillar All rights reserved. Materials and specifications are subject to change without notice. The International System of Units (SI) is used in this publication. CAT, CATERPILLAR, their respective logos, "Caterpillar Yellow", the "Power Edge" and Cat "Modern Hex" trade dress as well as corporate and product identity used herein, are trademarks of Caterpillar and may not be used without permission.