


C175-16 Offshore Generator Set

V-16, 4-Stroke-Cycle-Diesel

2300 ekW (2875 kVA) 2418 bkW (3243 bhp) 50 Hz (1500 rpm)

Preliminary



vary from image shown

FEATURES

Product Design

- Industry-leading power density for growing offshore power demands
- IMO Tier II emissions compliant
- High pressure electronic unit injection maximizes fuel efficiency, performance, while maintaining emission standards
- Dual ADEM A4 redundant engine control
- Cat® alarm and protection system provides the latest technology in generator set control, protection, and operator interface
- MCS type approval

Ease of Installation

- Package design provides single-lift installation to reduce shipyard installation complexity

Custom Packaging

For any petroleum application, trust Caterpillar to meet your project needs with custom factory generator sets and mechanical packages. Cat engines, generators, controls, radiators, and transmissions can be custom designed and matched in collaboration with our local dealers to create unique solutions. Custom packages are globally supported and are covered by a one-year warranty after startup.

Full Range of Attachments

Large variety of factory-installed attachments increases application flexibility and reduces installation time.

Testing

- Every unit is full-load tested to ensure proper package performance

CAT® GENERATOR SET SPECIFICATIONS

Emissions IMO Tier II/EPA Marine Tier 2 Bore 175 mm (6.89 in) Aspiration Turbocharged/2-stage Aftercooled Fuel System Common Rail/EUI™ Engine Control..... Dual ADEM™ A4 Generator Set Control MPD 3.0

Oil Change Interval..... 1000 hours

(Cat® Alarm and Protection System optional)

- Full range of factory tests and reports are available including performance, torsional-vibration analysis, fuel consumption, engine, and generator special tests

Unmatched Product Support Offered Through the Worldwide Cat Dealer Network

- More than 2,200 dealer outlets
- Cat factory-trained dealer technicians service every aspect of your Cat product
- Caterpillar parts and labor warranty
- Preventive maintenance agreements available for repair before failure.
- S•O•S[™] program matches your oil sample to Caterpillar set standards to determine:
- · Internal engine component condition
- Presence of unwanted fluids
- Presence of combustion by-products
- · Site-specific oil change interval

Over 80 Years of Engine Manufacturing Experience

Ownership of these manufacturing processes enables Caterpillar to produce high quality, dependable products.

- Cast engine blocks, heads, cylinder liners, and flywheel housings
- Machine critical components
- Assemble complete engine

Web Site

For all your petroleum power requirements, visit www.catoilandgas.cat.com.



2300 ekW 50 Hz

CONFIGURATION

Air Inlet System

Standard

- Dual turbochargers
- Corrosion-resistant aftercooler core
- Air cleaners single or dual element
- Optional
 - Air cleaner service indicator
 - Air shutoff

Exhaust System

Standard

- Dry exhaust manifolds with thermo-laminated heat shields
- Dual turbochargers with water-cooled bearings and thermo-laminated heat shields
- Vertical exhaust outlet
- Flange and exhaust expanders
- 358 to 406 mm (14 to 16 in) or
- 358 to 460 mm (14 to 18 in) or
- 358 to 508 mm (14 to 20 in)

Cooling System

Standard

- Separate-circuit-aftercooler (SCAC) and jacket water (JW) circuit cooling system
- Gear-driven centrifugal pumps, one for each circuit
- SCAC electronic thermostat, outlet-controlled with aftercooler inlet temperature sensing
- JW electronic thermostat, outlet-controlled with outlet temperature sensing
- Engine oil cooler in JW circuit

Optional

- 9 kW, 240V, 60 hz jacket water heater
- Custom jacket water heater

Fuel System

Standard

- Cat common rail high-pressure fuel system with electronically controlled unit injectors
- Duplex primary fuel filter with water separator
- Duplex secondary/tertiary fuel filters
- Electric fuel priming pump
- Gear-driven low pressure transfer pump
- Gear-driven high pressure fuel pump
- Double-walled high pressure fuel lines
- Fuel pressure, temperature, and leak detection sensors

Lubrication System

Standard

- Engine-driven, gear-type oil pump
- Integral lube oil cooler
- Front-mounted oil drain lines and valve
- Oil sampling valve
- Filler and dipstick
- Four-canister simplex oil filter
- Prelube pump electric, air, or custom
- Fumes disposal with crankcase breathers
- Crankcase explosion relief valves

Optional

LEHW0151-01

- Four canister duplex oil filter
- Centrifugal oil filters

Engine Control and Protection

Standard

Preliminary

- Dual ADEM A4 engine control unit (ECU) for redundancy
- Dual engine control module (ECU) and sensors provide redundancy
- Software monitors engine parameters and performs alarm, derate, and shutdown functions
- Rigid wiring harness
- Marine Power Display 3.0 (MPD 3.0)

Optional

- Cat Alarm and Protection System
- Communication module PL1000T/E
- Direct-rack control
- Thermocouples
- Metal particle detector
- SOLAS spray shielding
- Oil mist detector

Mounting

Generator

Custom generator

Flywheel and Coupling

Standard

- Flywheel housing, SAE No. 00
- Flywheel, SAE No. 00
- ABS certified, non-certified, or custom-coupling and coupling mounting

Starting System

Standard

- Turbine air starter or
- Dual electric starting motors or
- Air and electric starting motors (redundant)

General

Standard

- Power distribution box 24V or custom
- 20A battery charger
- Cat yellow paint
- Offshore oil field sub-base
- Integral spring isolators with limit stop
- Lift provisions on base
- Oil drain extension
- Engine length drip pan with drain
- Torsional dampened driveline couplings

Optional

- TVA report
- Special tests

- Barring group

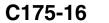
Project-specific installation drawings

Custom generators and radiators

Page 2 of 5

P&ID-electrical drawings
Spare parts kit

- Engine lifting group



OFFSHORE GENERATOR SET



2300 ekW 50 Hz

Preliminary

INSTRUMENTATION FEATURES

MPD 3.0 and Cat Alarm and Protection System Features

- 178 mm (7 in) color monitor display all engine parameters and alarm annunciation. The alarms are annunciated with a time and date stamp.
- Annunciation of all engine shutdowns, alarms, and status points
- Start/prelube control switch and emergency stop button
- Selection of local/remote control of engine
- Customer connections at terminal blocks inside panel

Additional Cat Alarm and Protection System Features • MCS approved

- 145 mm (5.7 in) color monitor displays all engine parameters and alarm annunciation.
- Equipped for remote communication MODBUS RS485 and MODBUS TCP (Replaces PL1000E)
- Full J1939 broadcast
- Password level access

- Local/remote start-shutdown
- 2 configurable relay outputs
- 213 mm (8.4 in) optional touch-screen remote monitor display
- Optional generator interface

MPD 3.0 and Cat Alarm and Protection System Switches

- All switches are located in the MPD 3.0 or Cat Alarm and Protection System panel.
- Local throttle
- Cranking motor select
- Manual crank override
- Low idle
- Engine protection override
- Rapid start/stop
- Manual prelube



2300 ekW 50 Hz

Preliminary

TECHNICAL DATA

C175-16 Offshore Generator Set — 1500 rpm

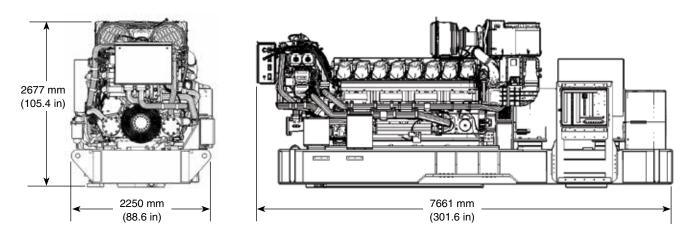
	Units	DM9508
Generator Set Data		
Rated power*	ekW	2300
kVA rating*	kVA	2875
Rated power factor*		0.8
Frequency	Hz	50
Engine Data		
Engine power	bkW (bhp)	2,418 (3243)
Engine speed	rpm	1500
Maximum ambient temperature without derate	°C (°F)	50 (122)
BMEP @ rated	kPa (psi)	2284 (331)
BSFC @ 100% load	g/bkW-hr (lb/bhp-hr)	201.9 (0.332)
BSFC @ 75% load	g/bkW-hr (lb/bhp-hr)	208.3 (0.343)
BSFC @ 50% load	g/bkW-hr (lb/bhp-hr)	210.2 (0.346)
BSFC @ 25% load	g/bkW-hr (lb/bhp-hr)	236.3 (0.389)
Fuel consumption @ rated (nominal)	L/hr (gal/hr)	582 (154)
Air flow rate (@ 25°C, 101.3 kPa)	m³/min (ft³/min)	194 (6850)
Inlet manifold pressure	kPa (psi)	252 (36.5)
Inlet manifold temperature	°C (°F)	50.5 (123)
Aftercooler water temperature	°C (°F)	46 (115)
Jacket water temperature	°C (°F)	99 (210)
Exhaust stack temperature	°C (°F)	475 (888)
Exhaust flow rate (@ stack temp, 101.3 kPa)	m³/min (ft³/min)	518 (18,300)
Separate circuit afercooler heat rejection @ rated	kW (Btu/min)	252 (14,331)
Separate circuit afercooler water flow @ rated	L/min (gal/min)	1080 (285)
Jacket water heat rejection @ rated	kW (Btu/min)	1313 (74,668)
Jacket water flow @ rated	L/min (gal/min)	2000 (528)
Radiated/convective heat rejection @ rated	kW (Btu/min)	209 (11,885)
Lube oil system capacity	L (gal)	946 (250)
Engine coolant capacity (JW)	L (gal)	305 (81)
Engine coolant capacity (AC)	L (gal)	42 (11)
Oil change interval	Hours	1000

*Custom generator, rating assumes 95% generator efficiency and 0.8 power factor

2300 ekW 50 Hz

Preliminary

OFFSHORE GENERATOR SET



Module Dimensions		
Length	7661 mm	301.6 in
Width	2250 mm	88.6 in
Height	2677 mm	105.4 in
Module Weight (dry)*	29 710 kg	65,500 lb

Tilt Capability		
Static	15°	
Dynamic	22.5°	

Note: Values represent maximum tilt capabilities in any direction.

Note: Dimensions are dependent on generator and options. See general dimension drawings for details.

* Weight includes engine, generator, base, and coupling. Weight may vary depending upon individual configuration.

RATING DEFINITIONS AND CONDITIONS

Maximum Continuous Rating (MCR) following reference conditions according to the International Association of Classification Societies (IACS) for main and auxiliary engines. An overload of 10% is permitted for one hour within 12 hours of operation. **Fuel Consumption** – 5% tolerance and based on fuel oil of 35° API [16°C (60°F)] gravity having an LHV of 52 780 kJ/kg (18,390 Btu/lb) when used at 29°C (85°F) and weighing 838.9 g/liter (7.001 lbs/U.S. gal). Fuel consumption is shown with all engine-driven oil, fuel, and water pumps.

Information contained in this publication may be considered confidential. Discretion is recommended when distributing. Materials and specifications are subject to change without notice. The International System of Units (SI) is used in this publication. CAT, CATERPILLAR, their respective logos, ADEM, EUI, S•O•S, "Caterpillar Yellow" and the "Power Edge" trade dress, as well as corporate and product identity used herein, are trademarks of Caterpillar and may not be used without permission.