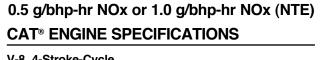

# **CATERPILLAR®**

G3508B LE Gas Petroleum Engine

515 bkW (690 bhp) 1400 rpm





#### **FEATURES**

#### **Engine Design**

- Built on G3500 LE proven reliability and durability
- Ability to burn a wide spectrum of gaseous fuels
- Robust diesel strength design prolongs life and lowers owning and operating costs
- Broad operating speed range at lower site air densities (high altitude/hot ambient temperatures)
- Higher power density improves fleet management
- Quality engine diagnostics
- Detonation-sensitive timing control for individual cylinders

#### Ultra Lean Burn Technology (ULB)

ULB technology uses an advanced control system, a better turbo match, improved air and fuel mixing, and a more sophisticated combustion recipe to provide:

- Lowest engine-out emissions
- Highest fuel efficiency
- Improved altitude and speed turndown
- Stable load acceptance and load rejection

#### **Emissions**

- Meets U.S. EPA Spark Ignited Stationary NSPS emissions for 2010 and some non-attainment areas
- Lean air/fuel mixture provides best available emissions and fuel efficiency for engines of this bore size

#### **Advanced Digital Engine Management**

ADEM A3 engine management system integrates speed control, air/fuel ratio control, and ignition/detonation controls into a complete engine management system. ADEM A3 has improved: user interface, display system, shutdown controls, and system diagnostics.

#### **Full Range of Attachments**

Large variety of factory-installed engine attachments reduces packaging time.

#### Testing

Every engine is full-load tested to ensure proper engine performance.

### **Gas Engine Rating Pro**

GERP is a PC-based program designed to provide site performance capabilities for Cat® natural gas engines for the gas compression industry. GERP provides engine data for your site's altitude, ambient temperature, fuel, engine coolant heat rejection, performance data, installation drawings, spec sheets, and pump curves.

# Product Support Offered Through Global Cat Dealer Network

More than 2,200 dealer outlets

Cat factory-trained dealer technicians service every aspect of your petroleum engine

Cat parts and labor warranty

Preventive maintenance agreements available for repairbefore-failure options

S•O•S<sup>SM</sup> program matches your oil and coolant samples against Caterpillar set standards to determine:

- Internal engine component condition
- Presence of unwanted fluids
- Presence of combustion by-products
- Site-specific oil change interval

#### Over 80 Years of Engine Manufacturing Experience

Over 60 years of natural gas engine production

Ownership of these manufacturing processes enables Caterpillar to produce high quality, dependable products

- Cast engine blocks, heads, cylinder liners, and flywheel housings
- Machine critical components
- Assemble complete engine

#### Web Site

For all your petroleum power requirements, visit www.catoilandgas.cat.com.

LEHW0072-01 Page 1 of 4



# G3508B LE GAS PETROLEUM ENGINE

515 bkW (690 bhp)

#### STANDARD EQUIPMENT

**Air Inlet System** 

Axial Flow Air cleaner

Cleanable

Single element canister type with service indicator

**Control System** 

ADEM A3 with integrated electronic throttle control

CSA certified

**Cooling System** 

Two-stage charge air cooling

First Stage - JW + OC + 1st Stage AC

Second Stage — 2nd Stage AC

Thermostats and housing

Gear-driven jacket and aftercooler water pump

Stainless steel aftercooler cores

**Exhaust System** 

Dry exhaust manifolds

Exhaust outlet: 200 mm I.D.

Flywheels and Flywheel Housings

SAE No. 00 flywheel

SAE No. 00 flywheel housing

SAE standard rotation

**Fuel System** 

7-50 psi gas supply

Electronic fuel metering valve

Gas pressure regulator, pivot valve operated

**Ignition System** 

ADEM A3

Outdoor CSA certified

**Lubrication System** 

Crankcase breather - top mounted

Oil cooler

Oil filter - RH

Oil pan

Oil sampling valve

Turbo oil accumulator

**Power Take-Offs** 

Front housing - two-sided

Front lower - LH accessory drive

**Torsional Vibration Analysis** 

Provided through Caterpillar, required through Q1 2010

General

Paint — Cat yellow

Crankshaft vibration damper and guard

#### **OPTIONAL EQUIPMENT**

#### **Air Inlet System**

Round air inlet adaptors

#### **Charging System**

Battery chargers

CSA certified version available with

Charging system

CSA alternator (24V, 65A)

#### **Cooling System**

Mechanical joint assembly connections

#### **Exhaust System**

Flexible fittings

Elbows

Flanges

#### **Fuel System**

Gas filter

#### Instrumentation

Advisor display panel

Communications module

#### **Lubrication System**

Lubricating oil

Oil bypass filter

Air prelube pump

#### **Power Take-Offs**

Front stub shaft

Pulleys

#### General

Special paint

#### **EU Certification**

**EEC DOI certification** 

#### Support

Factory commissioning

LEHW0072-01 Page 2 of 4



# G3508B LE GAS PETROLEUM ENGINE

515 bkW (690 bhp)

# **TECHNICAL DATA**

# G3508B Gas Petroleum Engine — 1400 rpm

Fuel System		0.5 g NOx NTE Rating DM8826-00	1.0 g NOx NTE Rating DM8827-00
Engine Power @ 100% Load	bkW (bhp)	514.53 (690)	514.53 (690)
Engine Speed Max Altitude @ Rated Torque	rpm	1400	1400
and 38°C (100°F) Speed Turndown @ Max Altitude,	m (ft)	1524 (5000)	1828.8 (6000)
Rated Torque, and 38°C (100°F)	%	36	36
Aftercooler Temperature			
Stage 1 (JW)	°C (°F)	95.0 (203)	95.0 (203)
Stage 2 (SCAC)	°C (°F)	54.44 (130)	54.44 (130)
Compression Ratio		8.0:1	8.0:1
Emissions*			
NOx	g/bkW-hr (g/bhp-hr)	0.67 (0.50)	1.34 (1.00)
CO	g/bkW-hr (g/bhp-hr)	3.46 (2.58)	4.01 (2.99)
CO <sub>2</sub> VOC**	g/bkW-hr (g/bhp-hr) g/bkW-hr (g/bhp-hr)	639.67 (477) 0.74 (0.55)	610.17 (455)
	g/bkvv-rir (g/brip-rir)	0.74 (0.55)	0.58 (0.43)
Fuel Consumption***			(====)
@ 100% Load	MJ/bkW-hr (Btu/bhp-hr)	10.26 (7254)	10.00 (7068)
@ 75% Load	MJ/bkW-hr (Btu/bhp-hr)	10.89 (7700)	10.68 (7549)
Heat Balance Heat Rejection to Jacket Water @ 100% Load JW OC	bkW (Btu/min) bkW (Btu/min)	190.24 (10,819) 46.16 (2625)	1953.81 (111,111) 46.16 (2625)
Heat Rejection to Aftercooler @ 100% Load 1st Stage AC 2nd Stage AC	bkW (Btu/min) bkW (Btu/min)	88.13 (5012) 53.63 (3050)	74.28 (4224) 48.62 (2765)
Heat Rejection to Exhaust @ 100% Load	bkW (Btu/min)	526.70 (29,953)	502.00 (28,548)
Heat Rejection to Atmosphere @ 100% Load	bkW (Btu/min)	61.51 (3498)	61.51 (3498)
Exhaust System Exhaust Gas Flow Rate @ 100% Load	m³/min (cfm)	126.15 (4455)	120.37 (4251)
Exhaust Stack Temperature	/!!!!! (0!!!!)	120.10 (4400)	120.07 (4201)
@ 100% Load	°C (°F)	499.44 (931)	512.78 (955)
Intake System Air Inlet Flow Rate	maluria ( . f. )	45 47 (4505)	40.00 (4.00)
@ 100% Load	m³/min (scfm)	45.17 (1595)	42.28 (1493)
Gas Pressure	kPag (psig)	48-345 (7-50)	48-345 (7-50)

<sup>\*</sup>at 100% load and speed, all values are listed as not to exceed

LEHW0072-01 Page 3 of 4

<sup>\*\*</sup>Volatile organic compounds as defined in U.S. EPA 40 CFR 60, subpart JJJJ

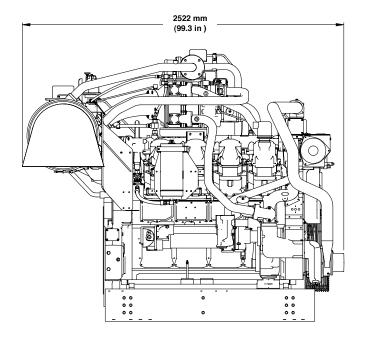
<sup>\*\*\*</sup>ISO 3046/1

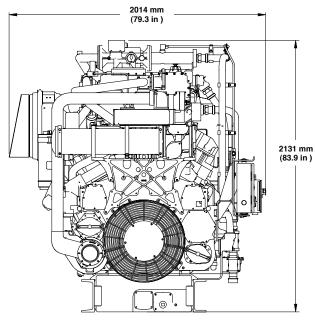


# G3508B LE GAS PETROLEUM ENGINE

515 bkW (690 bhp)

#### G3508B — RIGHT SIDE VIEW & FRONT VIEW





DIMENSIONS			
Length	mm (in)	2522 (99.3)	
Width	mm (in)	2014 (79.3)	
Height	mm (in)	2131 (83.9)	
Shipping Weight	kg (lb)	3941 (8688)	

**Note:** General configuration not to be used for installation. See general dimension drawing number LA5250.

### **RATING DEFINITIONS AND CONDITIONS**

Engine performance is obtained in accordance with SAE J1995, ISO3046/1, BS5514/1, and DIN6271/1 standards.

Transient response data is acquired from an engine/generator combination at normal operating temperature and in accordance with ISO3046/1 standard ambient conditions. Also in accordance with SAE J1995, BS5514/1, and DIN6271/1 standard reference conditions.

Conditions: Power for gas engines is based on fuel having an LHV of 33.74 kJ/L (905 Btu/cu ft) at 101 kPa (29.91 in. Hg) and 15° C (59° F). Fuel rate is based on a cubic meter at 100 kPa (29.61 in. Hg) and 15.6° C (60.1° F). Air flow is based on a cubic foot at 100 kPa (29.61 in. Hg) and 25° C (77° F). Exhaust flow is based on a cubic foot at 100 kPa (29.61 in. Hg) and stack temperature.

Materials and specifications are subject to change without notice. The International System of Units (SI) is used in this publication. CAT, CATERPILLAR, their respective logos, ADEM, S•O•S, "Caterpillar Yellow" and the "Power Edge" trade dress, as well as corporate and product identity used herein, are trademarks of Caterpillar and may not be used without permission.