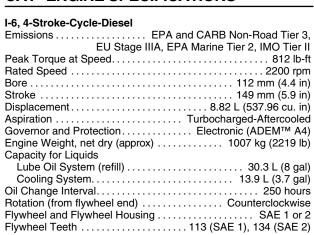


C9 ACERT™ Petroleum Engine

254 bkW (340 bhp) 2200 rpm

Water-Cooled Manifold Hazardous Location

CAT® ENGINE SPECIFICATIONS





Engine Design

- Proven reliability and durability
- 45°C ambient capability*
- Robust diesel strength design prolongs life and lowers owning an operating costs

Image is a representation only, and may show optional

attachments.

- Broad operating speed range
- PTO drive options provide flexible access to auxiliary power for pumps and other needs

Cat® Hazardous Location Engine

Cat Petroleum Hazardous Location Engines are third-party certified from Caterpillar

- Class I Division 2 (NEC 500),
- Class I Zone 2 (NEC 505), and
- ATEX Directive (94/9/EC) Group II, 3G environments (Zone 2) with Gas Group IIA, Electrical IIC, and Temperature Class T3**

Technology

- Electrical harness containing point-to-point wiring without splices in any power/signal wires
- Electrical harnesses and connectors are overmolded and are routed through urethane tube for protection against impact and vertical flame propagation.
- To meet safety requirements, connectors require the use of a special tool to be disconnected and bear the "do not disconnect while energized" warning.
- Optional ATEX and NEC certified 25-foot customer harness
- ECU is certified as part of the engine to restricted breathing per EN 60079-15. ECU is protected with a stainless steel guard.
- Fuel injector connections at valve cover bases are protected with stainless steel guards

Advanced Digital Engine Management

ADEM A4 engine management system integrates speed control, air/fuel ratio control and ignition/detonation controls into a complete engine management system. control system with integrated digital ignition, engine protection and monitoring

Air System

- Remote aftercooler (REMAC, air-to-air) and separate circuit (water-to-air) aftercooler options available to match any application requirement.
- Water-cooled exhaust manifold and turbo maintain ATEXcompliant skin temperature during operation
- *See TMI for altitude and ambient capability
- **ATEX compliant with exceptions packager responsible to ensure ATEX compliant installation

Improved Serviceability

- Front, right and rear dipsticks
- Remote oil and fuel filters

Custom Packaging

Trust a Cat factory custom package to meet your exact petroleum application needs. Cat engines, generators, enclosures, controls, radiators, transmissions — anything your project requires — can be custom designed and matched to create a one-of-a kind solution. Custom packages are globally supported and are covered by a one-year warranty after startup.

Full Range of Attachments

Large variety of factory installed engine attachments reduces packaging time

Testino

Every engine is full-load tested to ensure proper engine performance.

Product Support Offered Through Global Cat Dealer NetworkMore than 2,200 dealer outlets

Cat factory-trained dealer technicians service every aspect of your petroleum engine

Cat parts and labor warranty

Preventive maintenance agreements available for repair-beforefailure options

S•O•S^{sм} program matches your oil and coolant samples against Caterpillar set standards

Over 80 Years of Engine Manufacturing Experience

Ownership of these manufacturing processes enables Caterpillar to produce high quality, dependable products.

Page 1 of 4

- Cast engine blocks, heads, cylinder liners, and flywheel housings
- Machine critical components
- Assemble complete engine

Web Site

For all your petroleum power requirements, visit www.catoilandgas.cat.com.

LEHW0014-04



C9 ACERT™

PETROLEUM ENGINE HAZARDOUS LOCATION

254 bkW (340 bhp)

STANDARD EQUIPMENT

Air Inlet System

Turbocharger, separate circuit (SCAC) or remote (REMAC) aftercooler

Single, right-side, center-mounted turbo with water-cooled turbine housing

Air inlet 101.6 mm (4 in) connection type

Control System

Electronic governing, PTO speed control

Programmable ratings Cold mode start strategy

Automatic altitude compensation

Fuel cooled ECU

Power compensation for fuel temperature

Programmable low and high idle

Electronic diagnostics and fault logging

Programmable monitoring system (engine speed, temperature, pressure)

J1939 broadcast (diagnostic and engine status)

Certified electrical control system (hazardous environment only)

Derated engine: automatic ambient temperature compensation

Cooling System

Thermostats and housing, RH forward-facing outlet —

51 mm (2.01 in) connection

Jacket water pump — belt-driven, centrifugal

Water pump — inlet RH facing downward 63 mm (2.48 in)

Exhaust System

Exhaust manifold — wet

Single, right-side, center-mounted turbo with water-cooled turbine housing

Rear facing turbo exhaust 81.8 mm (3.22 in.) connection, non V-band clamp

Flywheels and Flywheel Housing

Mandatory selection of:

SAE No. 1 or SAE No. 2 flywheel and housing

SAE standard rotation

Fuel System

HEUI fuel system

Fuel filter — secondary, LH (2-micron high performance)

Fuel transfer pump — left front Fuel priming pump — left front

Lube System

Crankcase breather — LH

Crankcase fumes disposal — with integrated service

indicator, LH

Oil cooler — RH

Oil filter — RH
Oil pan — front sump
Oil filler — top mounted

Oil level gauge - LH side

Oil pump — gear-driven

Oil valve sampling

Preservation of turbocharger, flywheel, and crankcase

Power Take-Offs

Crankshaft drive pulley — 2 grooves, 190 mm (7.5 in) diameter, 22.3 mm (7/8 in) wide

General

Vibration damper

Lifting eyes

Automatic variable timing — electronic

Literature

Mandatory Options

Flywheel housing and flywheel

Primary filter/water separator

Turbo orientation

OPTIONAL ATTACHMENTS

Air Inlet System

Air inlet elbow

Cooling System

Water outlet elbow

Coolant conditioner

Flywheels and Flywheel Housing

Crankshaft seal

Instrumentation

Hazardous location certified messenger display

Interconnect harness

Lube System

Oil pans

Drain and cover

Remote oil filters

Lubricating oils

Mounting System

Structural steel base

Engine support — front and rear

Power Take-Offs

Hydraulic pump drives

Hydraulic gear pumps

Crankshaft pulleys

Transmission Arrangement

Transmission cooler

General

Tool set

LEHW0014-04 Page 2 of 4



C9 ACERT™

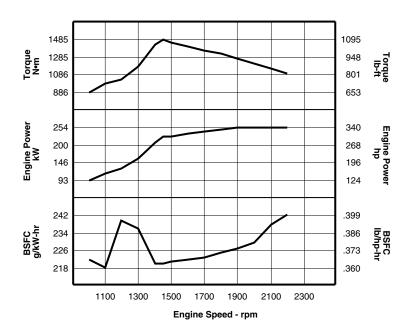
PETROLEUM ENGINE HAZARDOUS LOCATION

254 bkW (340 bhp)

PERFORMANCE CURVES

Turbocharged

D Rating — 254 bkW (340 bhp) @ 2200 rpm*
EM0001-00 and EM0134-00 — REMAC and EM0133-00 — SCAC



Heat Rejection Data										
Engine Speed rpm	Engine Power		Rej to JW		Rej to Atmos		Rej to Exh		From Aft Clr	
	kW	hp	kW	Btu/min	kW	Btu/min	kW	Btu/min	kW	Btu/min
2200	253.9	340.5	211	12000	47	2656	213	12113	53.4	3036.9
2000	253.8	340.4	197	11203	42	2371	200	11374	46.3	2633.1
1800	249.0	333.9	187	10635	36	2053	187	10635	40.8	2320.3
1600	235.2	315.4	178	10123	41	2320	178	10123	35.1	1996.1
1450	225.4	302.3	173	9838	37	2081	167	9497	29.9	1700.4
1300	160.1	214.7	138	7848	37	2076	126	7166	15.5	881.5
1100	113.7	152.5	96	5460	32	1826	68	3867	3.7	210.4

LEHW0014-04 Page 3 of 4

^{*}Other engine ratings are available. Please contact dealer for performance data.

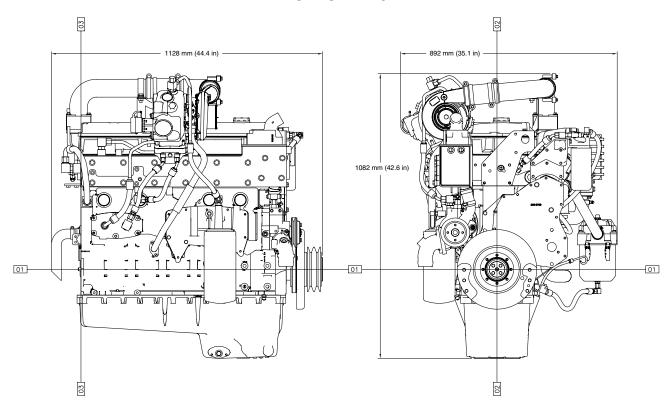


C9 ACERT™

PETROLEUM ENGINE HAZARDOUS LOCATION

254 bkW (340 bhp)

PETROLEUM ENGINE



Right Side View

Front	View
-------	------

Engine Dimensions							
Length	1128 mm	44.4 in					
Width	892 mm	35.1 in					
Height	1082 mm	42.6 in					
Engine Weight (dry)	1007 kg	2219 lb					

Note: Do not use for installation design. See general dimension drawings for detail (Drawing #346-4963). Weights and dimensions are approximate.

RATING DEFINITIONS AND CONDITIONS

Engine Performance is corrected to inlet air standard conditions of 99 kPa (29.31 in Hg) dry barometer and 25°C (77°F) temperature. These values correspond to the standard atmospheric pressure and temperature as shown in SAE J1995.

Performance measured using a standard fuel with fuel gravity of 35 degrees API having a lower heating value of 42,780 kJ/kg (18,390 BTU/lb) when used at 29°C (84.2°F) where the density is 838.9 g/L (7.001 lb/U.S. gal).

The corrected performance values shown for Cat engines will approximate the values obtained when the observed performance data is corrected to SAE J1995, ISO 3046-2, ISO 8665, ISO 2288, ISO 9249, ISO 1585, EEC 80/1269, and DIN 70020 standard reference conditions.

IND-D

For service where maximum power is required for periodic overloads.

Information contained in this publication may be considered confidential. Discretion is recommended when distributing. Materials and specifications are subject to change without notice. The International System of Units (SI) is used in this publication. CAT, CATERPILLAR, their respective logos, ACERT, ADEM, S•O•S, "Caterpillar Yellow" and the "Power Edge" trade dress, as well as corporate and product identity used herein, are trademarks of Caterpillar and may not be used without permission.